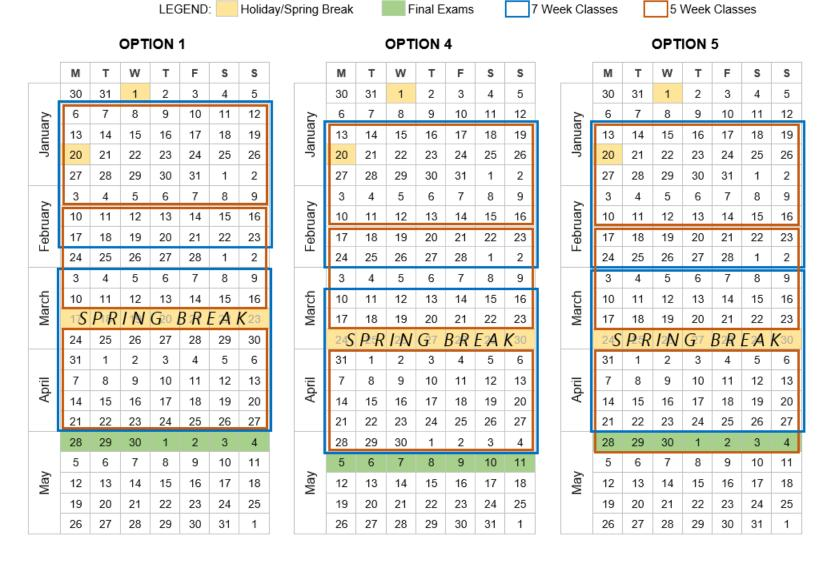
Spring Break Options

Current Spring Break in 11th week

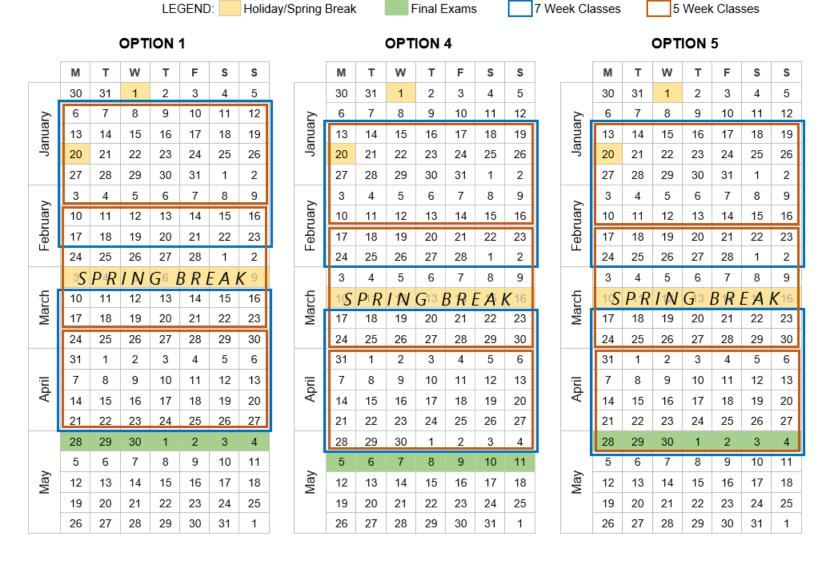
- Benefit: Spring Break falls between 2nd and 3rd
 5-week classes
- Challenge: Spring Break falls two-thirds in the full semester (10 weeks before and 5 weeks after)
- Challenge: Spring Break is in week 3 of 2nd 7-week classes
- Comment: Spring Break placement similar to UA



Spring Break Options

Move Spring Break to **9**th week

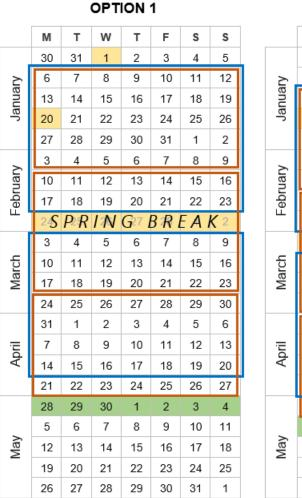
- Benefit: Spring Break falls somewhat in the middle of full semester (8 weeks before and 7 weeks after)
- Benefit: Spring Break falls between the two 7-week classes
- Challenge: Spring Break is in week 4 of 2nd 5-week classes
- Comment: Spring Break placement similar to BGSU, CSU, MU, OU



Spring Break Options

Move Spring Break to 8th week

- Benefit: Spring Break falls fully in the middle of full semester (7 weeks before and 7 weeks after)
- Benefit: Spring Break falls between the two 7-week classes
- Challenge: Spring Break is in week 3 of 2nd 5-week classes
- Comment: Spring Break placement similar to UT, WSU



LEGEND:

Holiday/Spring Break

OPTION 4 S 10 11 12 13 14 21 22 25 26 27 28 1 SPARING BREAK 30 31

Final Exams

	M	Т	W	Т	F	S	S
	30	31	1	2	3	4	5
January	6	7	8	9	10	11	12
	13	14	15	16	17	18	19
	20	21	22	23	24	25	26
	27	28	29	30	31	1	2
>	3	4	5	6	7	8	9
uar	10	11	12	13	14	15	16
February	17	18	19	20	21	22	23
	24	25	26	27	28	1	2
	3 S	P4R	ΙN	G ⁶ I	B R I	EΑ	K 9
March	10	11	12	13	14	15	16
Ma	17	18	19	20	21	22	23
	24	25	26	27	28	29	30
	31	1	2	3	4	5	6
April	7	8	9	10	11	12	13
₹	14	15	16	17	18	19	20
	21	22	23	24	25	26	27
				24 1	25 2	26 3	27 4
	21	22	23				
Мау	21 28	22 29	23 30	1	2	3	4
May	21 28 5	22 29 6	23 30 7	1 8	9	3 10	4 11

5 Week Classes

OPTION 5

7 Week Classes

Kent State Spring Semester Scheduling

Spring scheduling for full and parts of term

- Full semester has the most sections offered (88%) with the most enrollment (91%)
- 7-week courses are second in sections (8%) and enrollment (6%) combined
- 5-week courses are low in sections (5%) and lowest in enrollment (1%) combined
- 2nd 5-week schedule averages 11 sections and 110 enrolled in the spring

Average of S	pring 20 Sect Offe	ions	9, 2020, 2022 Sections Enrollment		
Full Semester	9,328((87.5%)	123,509	(91.0%)	
First 7 Weeks	402	(3.8%)	3,882	(2.9%)	
Second 7 Weeks	472	(4.4%)	3,862	(2.8%)	
First 5 Weeks	22	(0.2%)	395	(0.3%)	
Second 5 Weeks	11	(0.1%)	110	(0.1%)	
Third 5 Weeks	48	(0.4%)	471	(0.3%)	
Open Learning *	383	(3.6%)	3,475	(2.6%)	
Average Total	10,666		135,702		

^{*} Open learning class duration ranged from 2 days to 125 days

Comparison with Other Ohio Public Universities

	Instructional Weeks			Class Breaks				Class Time -
	Fall ¹	Spring ¹	Summer	Fall ²	Thanksgiving ²	Winter	Spring	1 Credit Hour
Bowling Green State U.	17	15	15	2 days	3 days	3 weeks	9 th week	50 minutes
Cleveland State U.	16	16	12	2 days	2 days	5 weeks	9 th week	50 minutes
Miami U.	16	15	12	1 day	3 days	6 weeks	9 th week	55 minutes
Ohio State U.	17	15	13	2 days	2 days	3 weeks	10 th week	55 minutes
Ohio U.	16	15	14	1 day	3 days	3 weeks	9 th week	55 minutes
U. Akron	16	16	13		2 days	4 weeks	11 th week	50 minutes
U. Cincinnati	16	15	13	2 days	2 days	4 weeks	10 th week	55 minutes
U. Toledo	16	15	12	2 days	3 days	4 weeks	8 th week	55 minutes
Wright State U.	16	16	12	_	2 days	4 weeks	8 th week	55 minutes
Youngstown State U.	16	16	14	_	3 days	3 weeks	10 th week	50 minutes

^{1.} Includes final exam week

^{2.} Counts only weekdays

Comparison with Peer, Aspirant, Benchmark Universities

Week of	
Spring Break	University Count
8	6 (20%)
9	18 (60%)
10	4 (13%)
11	2 (7%)
To	tal: 30 (100%) comparable universities